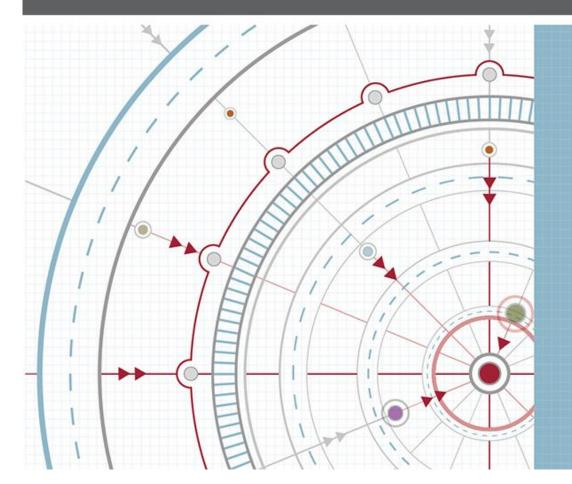
#### IFRS<sup>®</sup> Foundation



Agenda Paper 1

Exposure Draft General Presentation and Disclosures

**Nick Barlow** 

Global Preparers Forum, March 2020

The views expressed in this presentation are those of the presenter, not necessarily those of the International Accounting Standards Board or the IFRS Foundation.

Copyright © 2020 IFRS Foundation. All rights reserved.



### **Purpose of this session**



- To provide an overview of the Exposure Draft (ED) General Presentation and Disclosures.
- Provide an opportunity for GPF members to ask questions and provide preliminary feedback.
- To help identify topics for discussion at the Joint CMAC-GPF meeting.

2



 $(\mathbf{?})$ 

- Do members have any questions or initial feedback on the Board's proposals for:
  - subtotals in the statement of profit or loss;
  - disaggregation;
  - management performance measures; and
  - statement of cash flows



Structure of discussion	4
	Slides
Overview of proposals	5–6
Topics for discussion	7–36
Subtotals in the statement of profit or loss	7–15
Disaggregation	16–24
Management performance measures	25–32
Statement of cash flows	33–36
Appendices	37–53
Appendix A—The Exposure Draft	37–41
Appendix B—Questions in the Exposure Draft	42–51
Appendix C—Summary of previous GPF meetings	52–53



#### IFRS<sup>®</sup> Foundation





### Key proposals in the ED & expected benefits

What users said	Ke	y proposals	Expected benefits of proposals
Structure and content of statements of profit or loss varies between different entities, making it difficult to compare entities' performance	0	Introduce <b>defined</b> <b>subtotals</b> in the statement of profit or loss	Additional relevant information and a P&L structure that is more comparable between entities
Level of disaggregation does not always provide the information they need	2	Strengthen requirements for disaggregating information	Additional relevant information and material information not being obscured
Non-GAAP measures can provide useful information, but transparency and discipline need to be improved	3	Require companies to disclose information about <b>management performance</b> <b>measures</b> in the notes.	Transparency & discipline in use of such measures Disclosures in a single location
Classification and presentation options make it more difficult to compare entities	4	Introduce targeted improvements to the statement of cash flows	Improved comparability between entities

#### IFRS<sup>®</sup> Foundation

# Subtotals in the statement of profit or loss

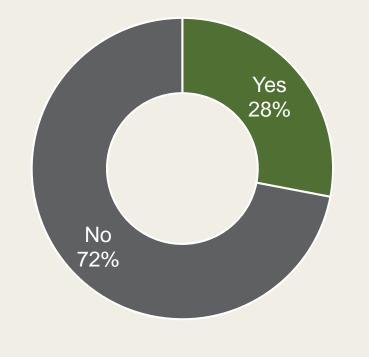


### • What is the issue?

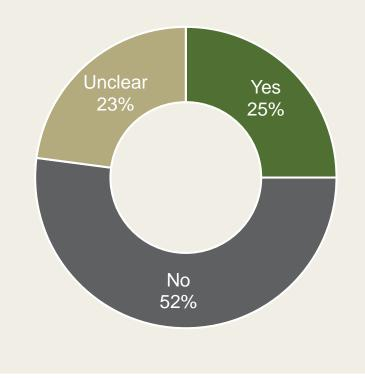
No subtotals defined by IFRS Standards between 'revenue' and 'profit or loss' Share of profit or loss of associates and joint ventures included in operating profit?

Companies calculate subtotals in different ways

In a sample of 100 companies, we found that 63 companies reported operating profit in the financial statements, using at least nine different definitions.



Interest cost on defined benefit pension liabilities included in operating profit?





### Observe the second s

Revenue	347,000	
Other income	3,800	
Changes in inventories of finished goods and work in progress	3,000	
Raw materials used	(146,000)	Operating
Employee benefits	(107,000)	Operating
Depreciation	(37,000)	
Amortisation	(12,500)	
Professional fees and other expenses	(10,030)	
Operating profit	41,270	
Share of profit or loss of integral associates and joint ventures	(600)	Integral associates and joint ventures
Operating profit and income and expenses from integral associates and joint ventures	40,670	
Share of profit or loss of non-integral associates and joint ventures	3,380	Investing
Dividend income	3,550	Investing
Profit before financing and income tax	47,600	
Expenses from financing activities	(3,800)	Financina
Unwinding of discount on pension liabilities and provisions	(3,000)	Financing
Profit before tax	40,800	
Income tax	(7,200)	
Profit for the year	33,600	8 IFR

### • What would be included in each of the categories?

Operating	<ul> <li>Includes information about income and expenses from an entity's main business activities.</li> <li>Default category—income and expenses would be classified in the operating category unless they are classified in the other categories.</li> </ul>
Investing	<ul> <li>Includes items such as fair value changes on investment property and financial assets (other than cash &amp; cash equivalents).</li> <li>Aims to capture income and expenses from investments that investors typically seek to analyse separately from an entity's operations.</li> </ul>
Financing	<ul> <li>Includes income and expenses from cash and cash equivalents, income and expenses on liabilities arising from financing activities and interest income and expenses on other liabilities, such as the unwinding of a discount on pension liabilities.</li> <li>Would help investors compare companies' performance independently of the effects of companies' financing decisions.</li> </ul>

(see next slide for 'integral associates and joint ventures' category)



### Output Description Presentation of associates and joint ventures

Different stakeholder views My associates and JVs are a part of my main business, so I want to include my share of their results in operating profit.

The share of associates' and JVs' profit is after financing and after tax so I want to analyse them separately from operating profit.

Proposal balanced approach Companies would be required to:

- **exclude** income and expenses from **all** equity-accounted associates and joint ventures from operating profit.
- identify which of their equity-accounted associates and joint ventures are closely related ('integral') to their main business activities. Income and expenses from integral associates and joint ventures would be presented immediately below operating profit. Income and expenses from non-integral associates and joint ventures would be presented in the investing category.

### EBITDA

## The Board is proposing not to define EBITDA

This is because the Board could not identify a single underpinning concept—there is no consensus among users about what EBITDA represents, other than it being a useful starting point for various analyses. Its calculation is diverse in practice. The Board is proposing to define 'operating profit before depreciation and amortisation' as a measure that entities can provide in the financial statements without having to provide the MPM disclosures.

The Board decided not to label this measure 'EBITDA' because its content does not match what the acronym 'EBITDA' stands for.



Operating profit is intended to include income and expenses from companies' main business activities.

The Board proposes requirements for some companies, such as banks, to classify income and expenses in the operating category that would otherwise be classified in the investing or financing category.

# **Operating category** Investing category Financing category



### • Example—investment and retail bank

Interest revenue calculated using the effective interest method	356,000
Interest expense	(281,000)
Net interest income	75,000
Fee and commission income	76,800
Fee and commission expenses	(45,300)
Net fee and commission income	31,500
Net trading income	9,100
Net investment income	11,600
Credit impairment losses	(17,300)
Employee benefits	(55,100)
[other line items not shown in this illustration]	(11,800)
Operating profit	43,000
Share of profit or loss of integral associates and joint ventures	(2,400)
Operating profit and income and expenses from integral associates and joint ventures	40,600
Share of profit or loss of non-integral associates and joint ventures	4,200
Profit before tax	44,800
Income tax expense	(11,200)
Profit for the year	33,600

all expenses from financing activities are classified in the operating category rather than the financing category

income (expenses) from investments made in the course of main business activities are classified in the operating category, rather than the investing category

no 'profit before financing and income tax' subtotal




P Do members have any questions regarding the Board's proposals for subtotals and categories in the statement of profit or loss?

 Do members have any initial comments or feedback on the proposals for subtotals and categories in the statement of profit or loss?



#### IFRS<sup>®</sup> Foundation







Analysis of operating expenses by nature and by function strengthening current requirements	Roles of the primary financial statements and the notes	Required line items including goodwill
Unusual income and expenses	Principles for aggregation & disaggregation	Requirements for grouping dissimilar immaterial items avoiding 'other' labels

### Oisaggregation—roles and line items

Roles of the primary financial statements and the notes

- Role of the primary financial statements is to provide a structured and comparable summary of a reporting entity's recognised assets, liabilities, equity, income, expenses and cash flows.
- Role of the notes is to:
  - provide further information necessary for users of financial statements to understand the items included in the primary financial statements; and
  - supplement the primary financial statements with other information that is necessary to meet the objective of financial statements.

Required line items New required line items would include:

- Goodwill (statement of financial position)
- Separate line items for integral and non-integral associates and joint ventures (statement of profit or loss, cash flows and financial position)
- Income or expenses from financing activities

### Oisaggregation—additional guidance

Principles for	٠
aggregation & disaggregation	•

- Identify assets, liabilities, equity, income and expenses that arise from individual transactions or other events
- Classify items into groups based on shared characteristics, resulting in line items in the primary financial statements that share at least one characteristic
- Separate those line items based on further characteristics, resulting in the separate disclosure of material items in the notes

Grouping dissimilar immaterial items

- Companies should use **meaningful labels** for groups of immaterial items, avoiding line items such as 'other expenses'.
- If that is not possible, companies would be required to provide information in the **notes** about the **content** of such groups of items.



### Analysis of operating expenses

Statement of profit or loss	Notes
Use method for analysis of operating expenses (by nature or by function) that provides the <b>most useful information</b>	Disclose analysis by <b>nature</b> in the notes if analysis by function is presented in the statement of profit or loss
<ul> <li>Not a free choice—the Board proposes to provide a set of indicators to help companies select a method</li> <li>Companies should not mix the two methods</li> <li>Would remove option to present analysis of expenses in the notes only</li> </ul>	<ul> <li>Analysis of total operating expenses— no requirement to analyse each functional line item by nature</li> </ul>



Changes in inventories of finished goods and work in progress	3,000
Raw material used	(146,000)
Employee benefits	(107,000)
Depreciation	(27,000)
Amortisation	(5,500)
Impairment of property, plant and equipment	(5,000)
Impairment losses on trade receivables	(4,500)
Property taxes	(5,200)
Litigation expenses	(1,900)
Gains (losses) on derivatives	(5,500)
Other miscellaneous expenses	(4,930)
Operating expenses total	(309,530)



### Our Content of the second s

#### Definition



Income and expenses with **limited predictive value**: Income and expenses have limited predictive value when it is reasonable to expect that income or expenses that are similar in type and amount will not arise for several future annual reporting periods.

Income and expenses from the recurring remeasurement of items measured at a current value would not normally be classified as unusual.

#### Disclosures

Amount & narrative description

Amount disaggregated by:

- line items presented in statement of profit or loss; and
- line items disclosed in analysis of operating expenses by nature, if the entity analyses expenses by function in the statement of profit or loss

		Unusual items by type	De
Line items in P&L that include unusual items	Property tax	Restructuring in country B	Total unusual items
Cost of sales		(4,990)	(4,990)
General & administrative expenses	(2,500)	(410)	(2,910)
Expenses from financing activities		(600)	(600)



 Do members have any questions regarding the Board's proposals for disaggregation including the additional guidance, analysis of operating expenses and unusual items?

 Do members have any initial comments or feedback on the Board's proposals for disaggregation including the additional guidance, analysis of operating expenses and unusual items?



#### IFRS<sup>®</sup> Foundation

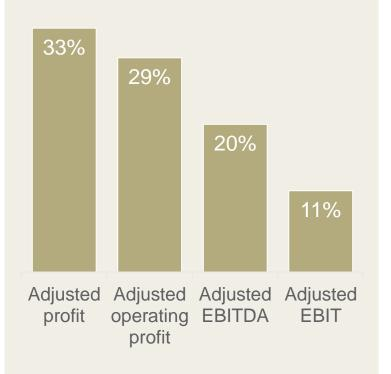
### 3 Management performance measures



### Output is the issue?

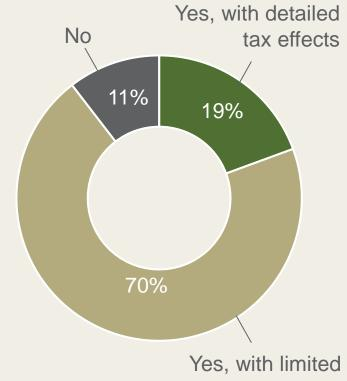
Many companies provide performance measures defined by management in communications with investors.

Investors have said such measures can provide useful information, but should be used in a more transparent and disciplined way. Common management-defined performance measures



% of companies using measure in annual report

Is a reconciliation provided to a measure specified by IFRS Standards?



or no information on tax effects



### Management performance measures (MPMs)

#### Disclosure in the notes of subtotals of income and expenses that:

Are used in public communications outside financial statements

**Complement** totals or subtotals specified by IFRS Standards Communicate management's view of an aspect of an entity's financial performance

Accompanied by disclosures in a single note to enhance transparency



A **reconciliation** between the MPM and the most directly comparable subtotal or total specified by IFRS Standards

A description of why the MPM communicates management's view of performance, including an explanation of: • how the MPM is calculated

 how the measure provides useful information about the entity's financial performance A statement that the MPM provides **management's view** of an aspect of the entity's financial performance and is **not necessarily comparable** with measures provided by other entities

The **income tax** effect and effect on **noncontrolling interests** separately for each item disclosed in the reconciliation, and how the entity determined the income tax effect

An explanation of any **changes** in how the entity calculates its MPMs or which MPMs it provides



### Second Second

Most directly comparable subtotal/total specified by IFRS Standards—can be:

Adjusted operating profit (MPM)

Revenue adjustment

Operating profit (IFRS-specified)

Restructuring in Country X

- any of the subtotals required by paragraph 81A of IAS 1 (paragraphs 60 and 73 of the Exposure Draft);
- any of the three subtotals proposed in this project;
- profit before tax, profit from continuing operations or measures similar to gross profit; or
- operating profit before depreciation and amortisation

Simplified approach to calculating the tax effect

Tax

900

1,550

52,870

(5,400)

(6,200)

41,270



NCI

(1,020)

### In the second second

#### Performance measures

Non-financial performance measures

For example:

- Number of subscribers
- Customer satisfaction score
- Store surface

(Sub)totals of incon	Other m	
IFRS-specified	MPMs	are not income
<ul> <li>For example:</li> <li>Profit or loss</li> <li>Operating profit</li> <li>Operating profit before depreciation and amortisation</li> </ul>	<ul> <li>For example:</li> <li>Adjusted profit or loss</li> <li>Adjusted operating profit</li> <li>Adjusted EBITDA</li> </ul>	For exa • Free of • Return • Net do • Same

Financial performance measures

neasures that t subtotals of e/expenses

ample:

- cash flow
- rn on equity
- debt
- e-store sales



### Adjusted earnings per share



A subtotal specified by **IFRS** Standards

or performance measure

A management

attributable to holders of equity claims of the parent

Ensures that users receive the same information about adjusted earnings per share as they receive for management performance measures.



### **Questions for discussion—MPMs**

 Do members have any questions regarding the Board's proposals for management performance measures?

• Do members have any initial comments or feedback on the Board's proposals for management performance measures?



#### IFRS<sup>®</sup> Foundation

### 4 Statement of cash flows



### **Statement of cash flows**

Proposals	Single starting point for the indirect reconciliation: <b>Operating profit</b>			
	Removal of classification options for interest and dividends			
		Propose	ed approach	
Cash flow item	IAS 7 classification	Most entities	Entities with particular business activities incl. banks	
Interest paid	Operating or financing	Financing	Depends on the	
Interest received	Operating or investing	Investing	classification of the related income and expenses in the	
Dividends received	Operating or investing	Investing	statement of profit or loss (mostly operating)	
Dividends paid	Operating or financing	Financing	Financing	

## Statement of cash flows – illustration (indirect method)

Operating profit	Х
Adjustments for:	
Depreciation	Х
[]	
Income taxes paid	(X)
Net cash from operating activities	Х
Acquisition of integral joint venture X	(X)
Acquisition of non-integral associate Y	(X) (X)
Dividends received from integral associate A	Х
Dividends received from non-integral associate B	Х
Purchase of property, plant and equipment	(X)
[]	
Net cash used in investing activities	(X)

#### Dividends paid

#### [...]

Net cash used in financing activities

Net increase in cash and cash equivalents

Consistent starting point for indirect method for operating cash flows

Separate presentation of cash flows from integral and non-integral associates and joint ventures within investing cash flows

#### Elimination of classification options for interest and dividends

(X)

(X)

Х



### **Questions for discussion—cash flows**

 Do members have any questions regarding the Board's proposals for the statement of cash flows?

• Do members have any initial comments or feedback on the Board's proposals for the statement of cash flows?



#### IFRS<sup>®</sup> Foundation

## Appendix A—The Exposure Draft



## Background

- The Board published the ED in December 2019, in response to users' demand to improve how information is communicated in the financial statements, with a focus on the statement of profit or loss.
- The Board is seeking feedback on the ED from stakeholders. The consultation period ends on 30 June 2020.
- The proposals, if finalised, would result in a new Standard and replace IAS 1 *Presentation of Financial Statements* (see slide 40 for the structure of the ED).



#### **Published materials**



- Exposure Draft
- Basis for Conclusions
- <u>Illustrative Examples</u> and a comparison of proposals with requirements of IAS 1

IFRS' Standards Exposure Draft			
Snapshot: (	General Pres	entation and Disclosures	
This Snapshot provides an overview of the Exposure Draft General Presentation and Dachsures published by the International Accounting Standards Board (Board).	The Board's objective:	To improve how information is communicated in the financial statements, with a focus on information about performance in the statement of profit or loss.	>
	Proposala:	The Board proposes to require companies to: present new defined subintuls in the statement of profit or loss:	
		e disagrerenate information in a better way: and	
		<ul> <li>disclose information about some performance measures defined by management ("non-GAAP" measures).</li> </ul>	
		The Board proposes to issue a new IFRS Standard, replacing IAS 1 Presentation of Financial Statements, and amend some IFRS Standards to reflect these proposals.	
	Next steps:	The floard will consider feedback received on the Exposure Draft in developing its final requirements.	
	Comment deadline:	30 June 2020	





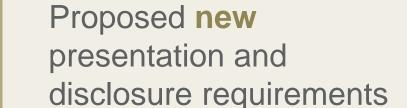
Webinar introducing the Exposure Draft



Video of Hans introducing the proposals



### **The Exposure Draft**



Related requirements brought forward from IAS 1 with limited wording changes

Amendments to other Standards

**New IFRS** 

Standard

• IAS 7—statement of cash flows

4-

- IFRS 12—associates and JVs
- IAS 33—earnings per share
- IAS 34—interim reporting

Other requirements of IAS 1—moved to IAS 8 and IFRS 7



### Illustrative examples included in the ED

#### Examples would be non-mandatory

Statement of profit or loss	<ul> <li>a manufacturer</li> <li>a property investment entity</li> <li>an insurance entity</li> <li>an investment and retail bank</li> <li>a manufacturer providing financing to customers</li> </ul>
Statement of cash flows	<ul> <li>a non-financial entity</li> <li>a financial entity (both based on the current illustrative examples in IAS 7)</li> </ul>
Notes	<ul> <li>analysis of operating expenses by nature</li> <li>MPMs and unusual income and expenses</li> </ul>



#### IFRS<sup>®</sup> Foundation

## Appendix B—Questions in the Exposure Draft



#### **Questions in Exposure Draft—categories**

- Do you agree with the Board's proposal to require all entities to present an operating profit or loss subtotal in the statement of profit or loss?
- Do you agree with the way the Board has defined the operating category?
- If not, what alternative approach would you suggest and why?

- Do you agree with how the Board has defined the investing category?
- Do you agree with how the Board has defined the financing category?
- Do you agree with the proposal to require (most) entities to present a 'profit before financing and income tax' subtotal?
- If not, what alternative approach would you suggest and why?



- Do you agree with the Board's proposed distinction between integral and non-integral associates and joint ventures?
- Do you think the proposed set of indicators would provide sufficient guidance for entities to identify integral and non-integral associates and joint ventures?
- Do you agree with the proposed presentation of income and expenses from integral and non-integral associates and joint ventures in the statement of profit or loss?
- If not, do you prefer any of the alternative approaches on the previous slide?





- Do you agree with the Board's proposed approach not to define EBITDA?
- If not, what alternative approach would you suggest and why?



- ?
- Do you agree with the Board's proposed approach to operating profit for financial entities?
- If not, what alternative approach would you suggest and why?



## Questions in Exposure Draft—roles and additional guidance

- Do you agree with the Board's proposed descriptions of the roles of the primary financial statements and the notes?
- Do you agree with the Board's proposed principles and general requirements on aggregation and disaggregation?
- If not, what alternative approach would you suggest and why?





- Do you agree with the Board's proposed approach to the analysis of operating expenses?
- If not, what alternative approach would you suggest and why?



- Do you agree with the Board's proposed approach to defining and requiring the disclosure of unusual income and expenses?
- If not, what alternative approach would you suggest and why?



- Do you agree with the Board's proposed approach to defining management performance measures?
  - Do you agree with the proposed disclosure requirements for management performance measures?
  - If not, what alternative approach would you suggest and why?



- Do you agree with the Board's proposal to require operating profit or loss as the starting point for the reconciliation of operating cash flows under the indirect method?
  - Do you agree with the Board's proposed approach for classification of interest and dividend cash flows?
  - If not, what alternative approach would you suggest and why?



#### IFRS<sup>®</sup> Foundation

# Appendix C—Summary of previous GPF meetings



### **Summary of previous GPF meetings**

Oct 2019, GPF	The staff provided GPF members with an update on the project status in preparation for publication of the Exposure Draft.	
Jun 2019, CMAC-GPF	The session was to help the staff develop illustrative examples included in the Exposure Draft. Members discussed three examples: (a) presentation of subtotals; b) disclosure of MPMs; and c) disclosure of unusual items.	
Nov 2018, GPF	The session was to seek feedback on proposals of: (a) defined subtotals in P&L (b) MPMs; and (c) disaggregation.	
Jun 2018, CMAC-GPF	The session was to seek the views on proposals to improve aggregation and disaggregation in the financial statements.	
Mar 2018, GPF	The session was to seek feedback on the possibility of: (a) introducing MPMs and management-defined adjusted EPS into the financial statements; and (b) improving the presentation of the share of profit or loss of associates and joint ventures in P&L.	
Jun 2017, CMAC-GPF	The session was to seek the views on proposals to introduce two subtotals in P&L: (a) earnings before finance income/expenses and tax (EBIT); and (b) a management performance measure.	



#### **Get involved**



