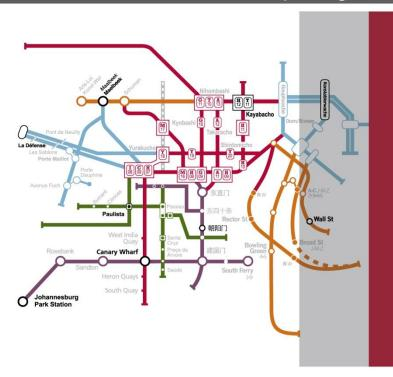
### International Financial Reporting Standards



# Agenda reference 1 Profit or loss, OCI and recycling

Conceptual Framework project

The views expressed in this presentation are those of the presenter, not necessarily those of the IASB or IFRS Foundation.



# Agenda

- Why is this issue important?
- What happens now
- IASB's preliminary views
- Questions
- Background



# Why is this issue important?

Profit or loss\* and other comprehensive income (OCI)

Confusing –
Different treatments
of remeasurements
in P&L and OCI

Few look at OCI

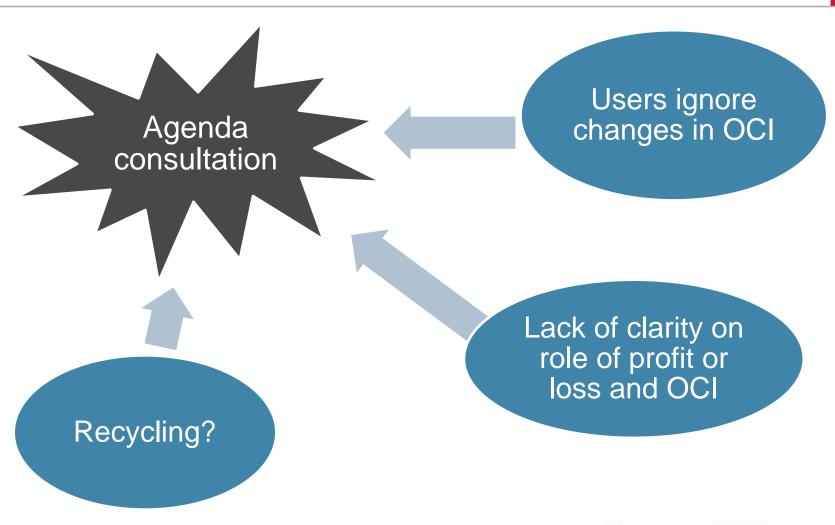


Affects
EBITDA, P/E
and ROE
calculation

\* Often referred to as "net income/loss"



# Why?





## **Examples of what occurs now**

Directly to profit or loss

Impairment of goodwill

Impairment of inventories

Changes in estimates of legal costs

Directly to OCI (never recycled to profit or loss)

Pension remeasurements

Change in fair value for financial liabilities attributable to own credit (NEW)

Change in fair value for some equity instruments (NEW)

Directly to OCI and, later recycled to P&L

Foreign exchange differences in foreign subsidiaries

Changes in discount rate for financial assets measured at fair value through OCI (proposed change)

Cash flow hedges



### International Financial Reporting Standards

# IASB's approach in the Discussion Paper

The views expressed in this presentation are those of the presenter, not necessarily those of the IASB or IFRS Foundation



# Distinguish using one attribute?

### Profit or loss

- Realised
- Recurring (persistent)
- Operating
- Measurement certainty
- Short-term
- Under management control

### OCI

- Unrealised
- Non-recurring
- Non-operating
- Measurement uncertainty
- Long-term
- Outside management control

IASB's view: No one way to distinguish P/L and OCI



# IASB's preliminary views

Narrow approach to OCI

### Bridging\*

- Two different measures are relevant
- Always recycled
- Example FV through OCI measurement proposed in IFRS 9 ED

### Mismatched

- Remeasurement results in incomplete information
- Always recycled
- Example Cash flow hedge

Transitory\*

- · Long-term remeasurement, expected to reverse or change significantly, reporting in OCI enhances profit or loss as primary indicator
- Recycled if produces relevant information
- Example pensions

Broad approach to OCI



# IASB's preliminary views (2)

# Profit or loss is the primary indicator of the return an entity has made on its resources in the period

 Report items outside profit or loss (in OCI) if that enhances the relevance of profit or loss

### Use of OCI restricted to remeasurements

- Not all remeasurements would qualify for OCI
- When to use OCI decided by the IASB

### Two approaches to defining what might be included in OCI

- Narrow approach
- Broad approach



# Summary

	Narrow Approach	Broad Approach
When can OCI be	Only if permitted or required by	Only if permitted or required by IFRS
used?	IFRS	
Items eligible?	Mismatched remeasurements	Mismatched remeasurements
	Bridging items	Bridging items
		Transitory remeasurements
Recycling	Always	Sometimes
	Driven by the category and the	Bridging and mismatched always
	reason why the item went into OCI	Transitory remeasurements – only if it
		provides relevant information
Result	Fewer items in OCI	More items in OCI (perhaps in line
	Less discretion for the IASB	with current use)
		More discretion for the IASB



# **Alternative approach**

- No subtotal (ie profit or loss or OCI) defined in the Conceptual Framework
  - But can be defined in IFRSs
- No recycling
- Not well supported by the IASB



### Questions

- 1. Which, if any, of the following categories of item would you include in OCI, and why:
  - 1. Bridging items?
  - Mismatched remeasurements?
  - 3. Transitory remeasurements?
- 2. If included in OCI, would you use recycling for those items?
- 3. In analysing this issue, did you find it helpful to use the three categories identified by the Discussion Paper? If not, would approach would you suggest, and why?



### International Financial Reporting Standards

# Background

The views expressed in this presentation are those of the presenter, not necessarily those of the IASB or IFRS Foundation



# Two different measures (bridging)

### Example (IFRS 9 2012 ED):

If financial assets are measured at amortised cost in the statement of profit or loss and fair value in the statement of financial position.

### Statement of profit or loss

# Interest income A Impairment (B) Reclassification adjustment on disposal C Profit or loss A-B+C

# Statement of comprehensive income

	20XX
Profit or loss	A-B+C
Fair value changes	D
Reclassification adjustment on disposal	(C)
Total comprehensive income	A-B+D



# 'Transitory remeasurements'

Example – Pensions

20X1: Estimate of employee service cost is CU10 per year

20X2: Revised estimate of employee service cost is CU12 per year

- revision due to change in inflation forecast

Relevant information about 20X2 service costs

Impact on comprehensive income CU

Profit or loss 12

OCI:
Pension liability remeasurement 2

Total 14

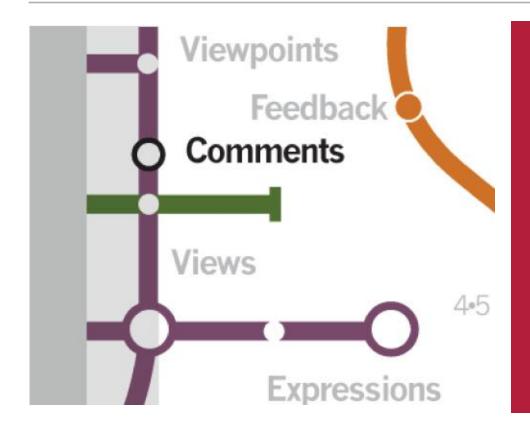
	20X2
Impact on financial position	CU
20X2 service cost	12
20X1 service cost	10
20X1 'catch-up'	2
Pension liability	24

Transitory effect of inflation is separately presented

Total service costs = 22



# Thank you



Expressions of individual views by members of the IASB and its staff are encouraged.

The views expressed in this presentation are those of the presenter. Official positions of the IASB on accounting matters are determined only after extensive due process and deliberation.

